

## Royal<sup>®</sup> Model



**Battery Powered Flushometers** 

# 186-SMO

#### Description

Exposed, Battery Powered, Side Mount Sensor Operated Urinal Flushometer for 3/4" top spud urinals.

#### Flush Cycle

- ☐ Model 186-0.5-SMO (0.5 gpf/1.9 Lpf)
- ☐ Model 186-1.0-SMO Low Consumption (1.0 gpf/3.8 Lpf)
- ☐ Model 186-SMO Water Saver (1.5 gpf/5.7 Lpf)

#### Specifications

Quiet, Exposed, Diaphragm Type, Chrome Plated Urinal Flushometer with the following features:

- PERMEX™ Synthetic Rubber Diaphragm with Dual Filter Bypass
- ADA Compliant OPTIMA® Battery Powered Infrared Sensor for automatic "No Hands" operation
- Chrome Plated Infrared Sensor Housing
- Angled Sensor Window
- Manual Override Flush Button
- Four (4) Size C Batteries included
- "Low Battery" Flashing LED with Optional Audio Tone
- "User in View" Flashing LED
- Optional 24-Hour Sentinel Flush
- Infrared Sensor Range Adjustment Screw and Reset Button
- 3/4" I.P.S. Screwdriver Bak-Chek® Angle Stop
- Free Spinning, Vandal Resistant Stop Cap
- · Adjustable Tailpiece
- High Back Pressure Vacuum Breaker Flush Connection with One-piece Bottom Hex Coupling Nut
- Spud Coupling and Flange for 3/4" Top Spud
- Sweat Solder Adapter w/Cover Tube and Cast Wall Flange w/Set Screw
- High Copper, Low Zinc Brass Castings for Dezincification Resistance
- Flush Accuracy Controlled by CID<sup>™</sup> Technology
- No External Volume Adjustment to Ensure Water Conservation
- Diaphragm, Stop Seat and Vacuum Breaker Molded from PERMEX™ Rubber Compound for Chloramine resistance

Valve Body, Tailpiece and Control Stop shall be in conformance with ASTM Alloy Classification for Semi-Red Brass. Valve shall be in compliance with the applicable sections of ASSE 1037, ANSI/ASME A112.19.2 and Military Specification V-29193. Installation conforms to ADA requirements.



#### ADA Compliant

#### Automatic

Sloan OPTIMA SMO equipped Flushometers provide the ultimate in sanitary protection and automatic operation. There is no need for AC hookups or wall alterations. The Flushometer operates by means of a battery powered infrared sensor. Once the user enters the sensor's effective range and then steps away, the Side Mount Unit initiates the flushing cycle to flush the fixture.

#### Hygienic

User makes no physical contact with the Flushometer surface except to initiate the Override Button when required. Helps control the spread of infectious diseases. 24-Hour Sentinel Flush keeps fixture fresh during periods of nonuse.

#### Economical

Automatic operation provides water usage savings over other flushing devices. Reduces maintenance and operation costs. Installation and battery replacement does not require turning off water to the valve.

#### Warranty

3 year (limited)





This space for Architect/Engineer approval	
Job Name	Date
Model Specified	Quantity
Variations Specified	
Customer/Wholesaler	
Contractor	
Architect	

### 186-SMO

#### Description

Exposed, Battery Powered, Side Mount Sensor Operated Urinal Flushometer for 3/4" top spud urinals.

#### Flush Cycle

☐ Model 186-0.5-SMO (0.5 gpf/1.9 Lpf)

☐ Model 186-1.0-SMO Low Consumption (1.0 gpf/3.8 Lpf)

☐ Model 186-SMO Water Saver (1.5 gpf/5.7 Lpf)

#### **ELECTRICAL SPECIFICATIONS**

### Solid State 6 VDC Input

- OPTIMA Sensor Type Infrared Convergence Type Object Lock Detection
- OPTIMA Sensor Range Nominal 8" - 54" (203 mm-1372 mm), Factory Set at 24" (610 mm)
- Battery Type
  (4) Size C Alkaline

#### Battery Life 2 Years @ 3,000 Flushes/Month

- Indicator Lights User in View/Low Battery
- Operating Pressure
  15-100 psi (104-689 kPa)
- Operation Features

   (can be turned on and off)

   24-Hour Sentinel Flush

   Audio Low Battery Tone

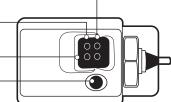
#### VISUAL INDICATOR GUIDE

**USER-IN-VIEW L.E.D.** — Green light flashes 3 times after 5 second delay when a user is in view. The green light flashes constantly when a user is in view during the 7 minute start up sequence.

**BATTERY L.E.D.** — Yellow light flashes indicating it is time to replace batteries with four (4) new Type "C" batteries.

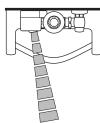
OBJECT LOCK SENSOR — Detects user or object.

COURTESY MANUAL FLUSH BUTTON Allows manual activation of flush when needed

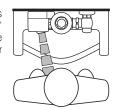


#### **OPERATION**

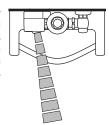
1. A continuous, invisible light beam is emitted from the Object Lock Infrared Sensor.



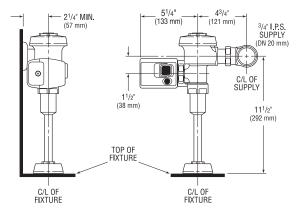
As the user enters the beam's effective range, 8" to 54" (203 mm - 1372 mm), the Object Lock Infrared Sensor senses the user.



3. When the user steps away from the Object Lock Infrared Sensor, the circuit initiates the flushing cycle to flush the fixture. The Circuit then automatically resets and is ready for the next user.

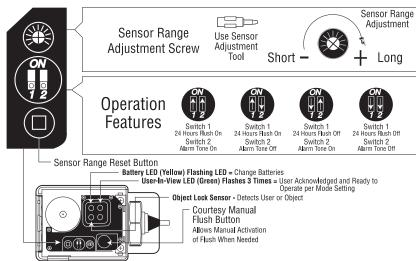


#### **ROUGH-IN**



Includes EBV-89-A Side Mount Operator

#### **FUNCTION SETTINGS**



### SLOAN VALVE COMPANY • 10500 SEYMOUR AVENUE • FRANKLIN PARK, IL 60131